

Spring return actuator with emergency function for adjusting air dampers in ventilation and air conditioning systems in buildings

- Torque 20Nm
- Nominal voltage AC 24...240V / DC 24...125V
- Control: Open-close



Type overview			
Electrical data	Nominal voltage		AC 24240V, 50/60Hz / DC 24125V
	Nominal voltage rai	nge	AC 19.2264V / DC 21.6137.5V
	Power	In operation	7W @ nominal torque
	consumption	At rest	3.5W
		For wire sizing	18VA
	Connection		Cable 1m, 2 x 0.75mm ²
Functional data	Torque	Motor Spring return	Min. 20Nm @ nominal voltage Min. 20Nm
	For wire sizing 18		Can be selected by mounting L / R
	Manual override		With hand crank and interlocking switch
	Angle of rotation		Max. 95°
			adjustable mechanical end stop
	Running time	Motor	≤75s (010Nm)
		Spring return	20s @ -2050°C / max. 60s @ -30°C
	Sound power level		≤45dB(A)
		Spring return	≤62dB(A)
			Min. 60,000 emergency positions
	Position indication		Mechanical
Safety	Protection class		II Totally insulated □
	Degree of protectio	n	IP54
			NEMA2, UL Enclosure Type 2
			CE according to 2004/108/EC
	Low-voltage directive	/e	CE according to 2006/95/EC
	Certification		Certified to IEC/EN 60730-1 and IEC/EN 60730-2-14
			cULus according to UL 60730-1A and UL 60730-2-14 and CAN/CSA E60730-1:02
	Mode of operation		Type 1.AA
	Rated impulse volta	age	4kV
			3
	Ambient temperatu	re	-30+50°C
	Non-operating temp	perature	-40+80°C
	Ambient humidity		95% r.h., non-condensating
	Maintenance		Maintenance-free
Dimensions / Weight	Dimensions		See «Dimensions»
	Weight		Approx. 2.3kg

Dimensions [mm]

Dimensional drawings

Variant 1a:

 $\ensuremath{^{3}\!\!\!/}\text{"-spindle clamp}$ (with insertion part) EU Standard

Damper spindle	Length	<u>OI</u>		♦ <u>Ī</u>
	≥85	10 22	10	1/1 25 /
	≥15	1022	10	1425.4

Variant 1b:

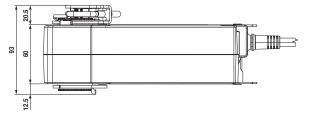
1"-spindle clamp (without insertion part) EU Standard

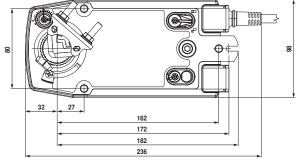
Damper spindle	Length	<u>OĪ</u>	<u> </u>
	≥85	1925.4	1218
	≥15	(26.7)	1210

Variant 2:

1/2"-spindle clamp (optional via configuration)

		5 ,	
Damper spindle	Length	<u>O</u> I	<u>♦</u> <u>1</u>
	≥85	10 10	14 20
	≥15	1019	1420





Mechanical Fail-Safe Damper Actuator SFA-S2



Spring return actuator with emergency function for adjusting air dampers in ventilation and air conditioning systems in buildings

- Torque 20Nm
- Nominal voltage AC 24...240V / DC 24...125V
- Control: Open-close

Technical data

• Two integrated auxiliary switches



Electrical data	Nominal voltage		AC 24240V, 50/60Hz / DC 24125V
	Nominal voltage rai	nge	AC 19.2264V / DC 21.6137.5V
	Power	In operation	7W @ nominal torque
	consumption	At rest	3.5W
		For wire sizing	18VA
	Auxiliary switch		2 x SPDT, 1 x 10% / 1 x 1190%
	Connection	Motor	Cable 1m, 2 x 0.75mm ²
		Auxiliary switch	Cable 1m, 6 x 0.75mm ²
Functional data	Torque	Motor	Min. 20Nm @ nominal voltage
		Spring return	Min. 20Nm
	Direction of rotation	1	Can be selected by mounting L / R
	Manual override		With hand crank and interlocking switch
	Angle of rotation		Max. 95°
			adjustable mechanical end stop
	Running time	Motor	≤75s (020Nm)
		Spring return	20s @ -2050°C / max. 60s @ -30°C
	Sound power level	Motor	≤45dB(A)
		Spring return	≤62dB(A)
	Service life		Min. 60,000 emergency positions
	Position indication		Mechanical
Safety	Protection class		II Totally insulated □

Safety

IEC/EN 60730-2-14
A and UL 60730-2-14

Dimensional drawings

Dimensions / Weight

Variant 1a:

3/4"-spindle clamp (with insertion part) EU Standard

Dimensions [mm]

Damper spindle	Length	<u>OĪ</u>		♦ Ī
	≥85	10 22	10	14 25 4
	≥15	1022	10	1425.4

Variant 1b:

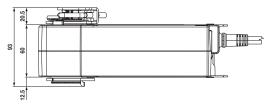
1"-spindle clamp (without insertion part) EU Standard

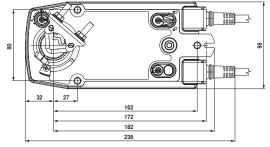
Damper spindle	Length	<u>OĪ</u>	■王
	≥85	1925.4	12 18
	≥15	(26.7)	1210

Variant 2:

1/2"-spindle clamp (optional via configuration)

Damper spindle	Length	OĪ	♦ <u>Ī</u>
	≥85	10 19	14 20
	≥15	1019	1420







Modulating spring return actuator with emergency function for adjusting air dampers in ventilation and air conditioning systems in buildings

- Torque 20Nm
- Nominal voltage AC/DC 24V
- Control: modulating DC (0)2...10V
- Position feedback DC 2...10V



Technical data

Electrical data	Nominal voltage		AC 24V, 50/60Hz / DC 24V
	Nominal voltage ran	ige	AC 19.228.8V / DC 21.628.8V
	Power	In operation	5W @ nominal torque
	consumption	At rest	3W
		For wire sizing	7VA
	Connection		Cable 1m, 4 x 0.75mm ²
Functional data	Torque	Motor	Min. 20Nm @ nominal voltage
		Spring return	Min. 20Nm
	Control	Control signal Y	DC (0) 210V, input impedance 100kΩ
		Operating range	DC 210V
	Position feedback (r	measuring	DC 210V, max. 0.5mA
	voltage U)		
	Position accuracy		±5%
	Direction of rotation		Reversible with switch () / ()
		Spring return	Can be selected by mounting L / R
	Manual override		With hand crank and interlocking switch
	Angle of rotation		Max. 95°⊲, can be limited with
			adjustable mechanical end stop
	Running time	Motor	≤150s (020Nm)
		Spring return	≤20s @ -2050°C / max. 60s @ -30°C
	Sound power level	Motor	≤40dB(A) @ 150s running time
	0	Spring return	≤62dB(A)
	Service life		Min. 60,000 emergency positions

Safety

Position indication

Protection class	III Extra low voltage
1 Totodion Glado	UL Class 2 Supply
Degree of protection	IP54
	NEMA2, UL Enclosure Type 2
EMC	CE according to 2004/108/EC
Certification	Certified to IEC/EN 60730-1 and IEC/EN 60730-2-14
	cULus according to UL 60730-1A and UL 60730-2-14
	and CAN/CSA E60730-1:02
Mode of operation	Type 1.AA
Rated impulse voltage	0.8kV
Control pollution degree	3
Ambient temperature	–30+50°C
Non-operating temperature	–40+80°C
Ambient humidity	95% r.h., non-condensating
Maintenance	Maintenance-free
Dimensions	See «Dimensions»
Weight	Approx. 2.3kg

Mechanical

Dimension

ns / Weight	
-------------	--

Dimensions [mm]

Dimensional drawings

Variant 1a:

3/4"-spindle clamp (with insertion part) EU Standard

Damper spindle	Length	<u>OI</u>		<u> </u>
	≥85	10 22	10	14 25 4
	≥15	1022	10	1425.4

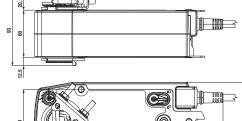
Variant 1b:

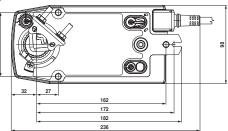
1"-spindle clamp (without insertion part) EU Standard

Damper spindle	Length	<u>OĪ</u>	<u> </u>
	≥85	1925.4	12 18
	≥15	(26.7)	1210

1/2"-spindle clamp (optional via configuration)

Damper spindle	Length	<u>OĪ</u>	<u> </u>
	≥85	10 19	1420
	≥15	1019	



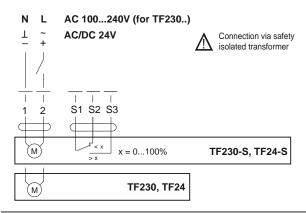


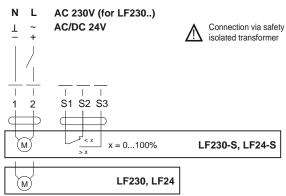


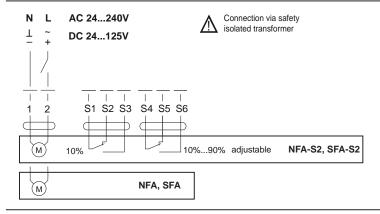
Wiring diagrams: Open/Close actuators

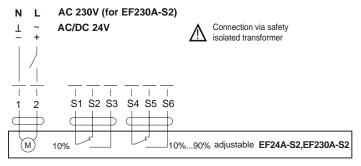
Notes:

- Parallel connection of several actuators is possible.
- Power consumption must be observed.







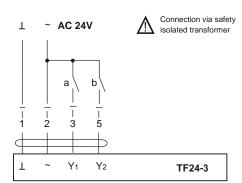


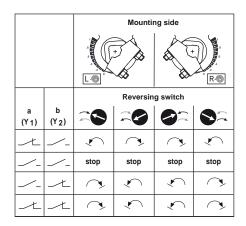


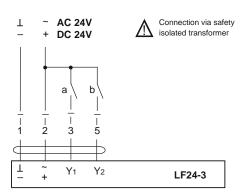
Wiring diagrams: 3-point actuators

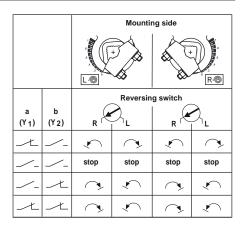
Notes:

- Connection via safety isolating transformer.
- Parallel connection of several actuators is possible.
- · Power consumption must be observed.







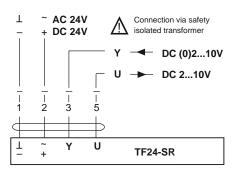


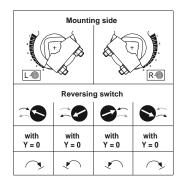


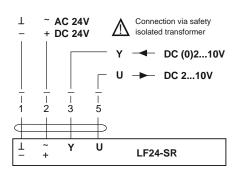
Wiring diagrams: modulating actuators

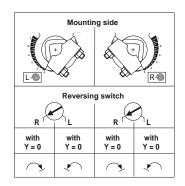
Notes:

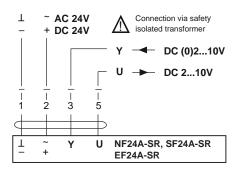
- Connection via safety isolating transformer.
- · Parallel connection of several actuators is possible.
- Power consumption must be observed.











	Mounting side					
		+				
	Reversing switch					
with Y = 0	with Y = 0	with Y = 0	with Y = 0			
\sim	→	$ \checkmark $	→			